



ZiXpress® Tissue Genomic DNA Extraction Kit



[Cat. No. and Packaging Specifications]

ZP02204-096 - Pre-filled Reagents for 96 Tests/Box (8 Tests/Plate × 12 Plates)

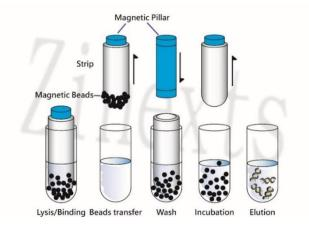
ZP02204-192 - Pre-filled Reagents for 96 Tests/Box (16 Tests/Plate × 12 Plates)

ZP02204-960 - Pre-filled Reagents for 96 Tests/Box (16 Tests/Plate × 60 Plates)

[Introduction - ZiXpress® Magnetic Pillar Technology]

Zinexts Life Science is specialized in developing advanced, efficient and reliable technologies in nucleic acid purification, enabling successful delivery of extraction results from varied sample types. The ZiXpress® Nucleic Acid Purification Platform utilizes permanent magnet rods to collect magnetic beads from the solution and release the beads into wells containing reagent for the next step of extraction.

The purification process contains four basic steps: sample lysis, nucleic acid binding, washing and elution. The effectiveness of bead collection and transfer ensures superior washing and elution efficiency.



Product Name	ZiXpress® Tissue Genomic DNA	
Froduct Name	Extraction Kit	
Catalogue Number	ZP02204-096, ZP02204-192, ZP02204-960	
Applicable Instrument Medel	ZiXpress® 32 & ZiXpress® 64	
Applicable Instrument Model	(First & Second generation) Instrument	
Displayed Protocol Name on The	Tissue	
Instrument		
Dro cossing Time	ZiXpress® 32 series 42 minutes	
Processing Time	ZiXpress® 64 series 42 minutes	



[Intended Use]

The product purpose is to extract and purify genomic DNA from tissue sample. The elution product has high purity and complete fragments. The nucleic acids purified by using the ZiXpress® assortment are suitable for a variety of biological samples, which are essential and broadly used in many molecular biology downstream applications such as, genetic screening, sequencing, food safety, forensic, etc.

[Kit Content]

Catalogue Number: ZP02204-096, ZP02204-192

	ZP02204-096	ZP02204-192	
Components	Quantity		
Reagent 96 Plate (Pre-filled)	(8 x 12) 96	(16 x 12) 192	
8-Tip Comb	(8 x 12) 96	(16 x 12) 192	
BL6 Buffer	30 ml x 1	60 ml x 1	
Proteinase K (10 mg/ml)	1 ml x 2	1 ml x 4	

Catalogue Number: ZP02204-960

Components	Quantity
2.2 ml Deepwell 96 plate (Non Pre-filled)	(16 x 12 x 5) 960
8-Tip Comb	(16 x 12 x 5) 960
Proteinase K (10 mg/ml)	20 ml x 1
Magnetic Beads B	40 ml x 1
Lysis Buffer D	700 ml x 1
Wash Buffer Z1	900 ml x 1
Wash Buffer A	900 ml x 1
Wash Buffer B	900 ml x 1
Elution Buffer	150 ml x 1
BL6 Buffer	300 ml x 1



Reagent Plate Content

Well No.	Components	Volume
1/7	Lysis Buffer D	700 μl
2/8	Wash Buffer Z1	900 μl
3/9	Wash Buffer A and Magnetic Beads	940 μl
4/10	Wash Buffer B	900 μl
5/11	5/11 Empty	
6/12	Elution Buffer	150 μΙ

Storage & Stability

Reagent Plates and Accessory Consumables should be stored at room temperature. **Do not** freeze the Reagent Plates. Proteinase K is suggested to be stored at 2-8°C. Zinexts Life Science guarantee that all components are stable for 18 months when stored properly.

Sample Requirements

- **a.** Sample type: Tissue samples, etc.
- **b.** Sample storage: Tissue lysates are always freshly prepared and processed immediately. When the DNA separation step is delayed, the lysate should be stored at -15°C to -20°C or lower.
- c. Sample volume: 100-400 µl

[Elution Requirements]

- a. Elution volume: 150 μl
- **b.** Store the purified nucleic acid at 4°C (short-term, less than 10 days) or aliquot and store at -70°C (long-term) before performing the downstream analysis.





Operation Protocol

1. Consumables Preparation

- **a.** Turn on the power switch and wait for the screen to show the Home Page.
- **b.** Set up the 8-Tip Combs on the 8-Tip Comb track, and make sure the 8-Tip Combs enter the track completely.

2. Reagents Plate Preparation

Catalogue Number: ZP02204-096, ZP02204-192

- a. Add $100 400 \,\mu$ l BL6 Buffer to a new 1.5 ml microcentrifuge tube, and add less than 40 mg tissue sample into BL6 Buffer. Then add 20 μ l Proteinase K to the tube, incubate at 55°C in a water bath or thermomixer (mixing at 1000 rpm) until the tissue is completely lysed.
- **b.** Remove the aluminum foil sealing membrane on the reagent plate and avoid splashing liquids. Add tissue lysate* to Well 1 and Well 7, which contains the pre-filled lysis buffer. Mix the sample with the lysis buffer 3-5 times by pipetting gently.
- *If the tissue contains mucus and debris, use filter tube to remove them for a better nucleic acid extraction (not supplied in this kit).

Catalogue Number: ZP02204-960


- a. Add $100 400 \,\mu$ l BL6 Buffer to a new 1.5 ml microcentrifuge tube, and add less than 40 mg tissue sample into BL6 Buffer. Then add 20 μ l Proteinase K to the tube, incubate at 55°C in a water bath or thermomixer (mixing at 1000 rpm) until the tissue is completely lysed.
- **b.** Load the specified buffer into specified wells of the 96 Plate according to Reagent Plate Content listed above.
- **c.** Add tissue lysate* to Well 1 and Well 7, which contains the pre-filled lysis buffer. Mix the sample with the lysis buffer 3-5 times by pipetting gently.

3. Automated Extraction Setup

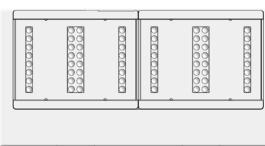
- **a.** (1) Put the reagent plate on the plate track and release heater locks. (For first generation)
 - (2) Insert the reagent plate into the plate track and ensure it fit well. (For second generation)

 (Note: Please check the direction of "recognition corner" on the Reagent 96 plate, it must be on the left.)

First generation:



Second generation:





- **b.** Close the instrument door.
- **c.** Protocol Selection: Select the appropriate protocol program on the instrument or edit a new protocol on the blank space. (Page 1 to Page 12)

Tissue process as below: (Process time: 42 minutes)

Step No.	Well	Name	Standby (min)	Mix (min)	Volume (µl)	Mix Speed	Mag (sec)	Temp (°C)
1	3	Transfer	0	1	900	3	60	
2	1	Lysis	0	20	940	2	40	75
3	2	WASH 1	0	3	900	3	40	
4	3	WASH 2	0	2	900	3	40	
5	4	WASH 3	0	0	900	3	40	
6	6	ELUTE	5	5	120	3	60	80
7	4	WASTE	0	1	900	3	0	

- **d.** Press "▶" to start the process.
- **e.** After the experiment program is finished, transfer the extracted products located at Well 6 and Well 12 into nuclease-free tubes. Store the purified nucleic acid at 4°C (short-term, less than 10 days) or aliquot and store at -70°C (long-term) before performing the downstream analysis.

[Precautions]

Please read the instructions before using the kit:

- **a.** When working with chemicals or clinical samples, always wear a suitable lab coat, disposable gloves, and protective goggles. All of the experiment supplies, such as pipettes, tubes, tips must be autoclaved. Operator should wear gloves and masks.
- **b.** Before using, the ZiXpress® Nucleic Acid Purification Platform should be disinfected with the internal UV light program. We recommend cleaning the instrument with 75 % ethanol and disinfecting it by performing the UV light program in the instrument.
- c. Proteinase K is suggested to be stored at 2-8°C.
- **d.** After the experiment, all samples and reagents must be properly disposed.
- **e.** Magnetic beads may occasionally appear in the elution buffer after extraction. If so, please carefully avoid the magnetic beads while transferring the extracted elution product.

Please report any serious incident occurred in relation to the device to your local representative/ agent or the manufacturer, and to the competent authority of your country/state.



Starting Material

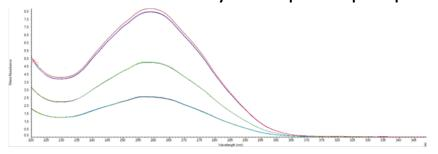
Sample Type Skeletal muscle tissue/Dried swab samples (e.g. Buccal ce	
Target Nucleic Acid Total DNA	
Sample Volume 100 – 400 μl (< 40 mg)	
Controls/Optional Add controls/internal control in the extraction procedure if	
Internal Control	needed for downstream analysis.
Elution Volume 150 μl	

Expected Purity and Yield

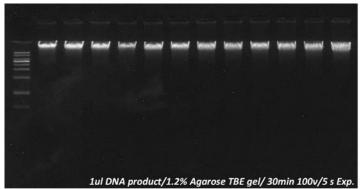
DNA was purified from three different weights of muscle tissue by ZiXpress $^{\circ}$ Instrument and Tissue DNA extraction Kit. DNA concentration was measured by NanoDrop $^{\circ}$ 2000 spectrophotometer. The range of DNA yield is 9-36 µg (from 12.5-40 mg tissue).

Sample Type Sample Amount		Typical DNA Yield
	200 μl (lysate of 12.5 mg tissue)	Up to 9 μg
Skeletal muscle	200 μl (lysate of 25 mg tissue)	Up to 18 μg
	200 μl (lysate of 40 mg tissue)	Up to 36 μg
Buccal cells 1 Swab		0.8-4 μg

DNA concentration Measured by NanoDrop® 2000 spectrophotometer



Electrophoresis gel of the same sample in 12 repeats (5 mg tissue)





[Symbols]

The following symbols are used on labels and in Instructions for Use (IFU), in compliance with EN ISO 15223-1 standard.

Symbol	Explanation
C€	CE mark
IVD	For In Vitro Diagnostic Use
REF	Catalogue number
LOT	Lot/Batch number
Σ	Sufficient for [n] samples
HB	Instructions for Use / Handbook
	Expiry date
15°C 25°C	Storage temperature (15°C - 25°C)
	Manufacturer
EC REP	European Authorized Representative
\triangle	Caution





[Warranty]

Zinexts Life Science is committed to providing our customers with high-quality products and services. Our goal is to ensure that every customer is 100 % satisfied with our products and services. If you have any question or concerns about our products or services, contact our Technical Support Representatives.

Zinexts Life Science guarantees the performance of all products according to specifications stated on our product literature. The purchasers/users must determine the suitability of the product for their particular use. We reserve the right to change, alter, or modify any product to enhance its performance and design.

This warranty limits Zinexts Life Science Corporation's liability only to the cost of the product. No warranty is granted for products beyond their listed expiration date. No warranty is applicable unless all product components are stored in accordance with instructions.

Technical Support

For technical assistance and more information, please visit our website <u>www.zinexts.com</u>, contact our Technical Support or your local distributor.

[Product List]

Catalog Number	Packaging Specification (Adapted System)
ZP02204-096-WH	Pre-filled Reagents for 96 Tests/Box (1st generation ZiXpress 32)
ZP02204-096-BL	Pre-filled Reagents for 96 Tests/Box (2 nd generation ZiXpress 32/64)
ZP02204-192-WH	Pre-filled Reagents for 192 Tests/Box (1st generation ZiXpress 32)
ZP02204-192-BL	Pre-filled Reagents for 192 Tests/Box (2 nd generation ZiXpress 32/64)
ZP02204-960-WH	Non-Pre-filled Reagents for 960 Tests/Box (1st generation ZiXpress 32)
ZP02204-960-BL	Non-Pre-filled Reagents for 960 Tests/Box (2 nd generation ZiXpress
	32/64)
ZP02204-960-B-BL	Non-Pre-filled Reagents for 960 Tests/Box (Bottles only, without
	consumables, 2 nd generation ZiXpress 32/64)
ZP02204-960-C-BL	Non-Pre-filled Reagents for 960 Tests/Box [Bottles (No ethanol) only,
	without consumables & Proteinase K, 2 nd generation ZiXpress 32/64]





[Manufacturer Information]

Manufacturer: Zinexts Life Science Corp.

Address: 16F., No. 93, Sec. 1, Xintai 5th Rd., Xizhi Dist., New Taipei City 221416,

Taiwan (R.O.C.)

 Tel:
 +886 2 2246 3579

 Fax:
 +886 2 2243 8570

 Mail:
 info@zinexts.com

 Product of Origin:
 Taiwan (R.O.C.)

Revision History

Version	Date	Description
3.5	9. Aug.2023	1. LysA change to LysD
		2. Sample input change to 100-400ul
		3. Remove binding buffer5

HB

Version: 3.5

Rev. Date: 2023.08.09



Obelis s.a.

Bd Général Wahis 53 1030 Brussels Belgium Tel: +(32) 2 732-59-54 Fax: +(32) 2 732-60-03 mail@obelis.net



ZINEXTS LIFE SCIENCE CORP.

16F., No. 93, Sec. 1, Xintai 5th Rd., Xizhi Dist., New Taipei City 221416, Taiwan (R.O.C.)